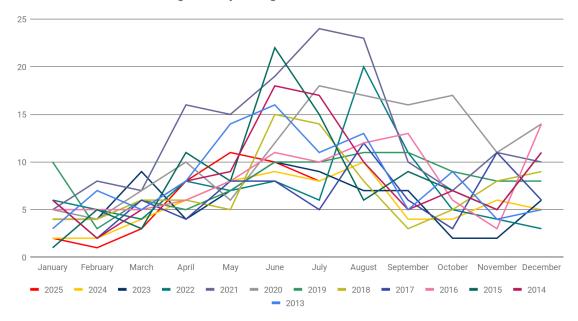


Single Family Listings Sales in Old Greenwich



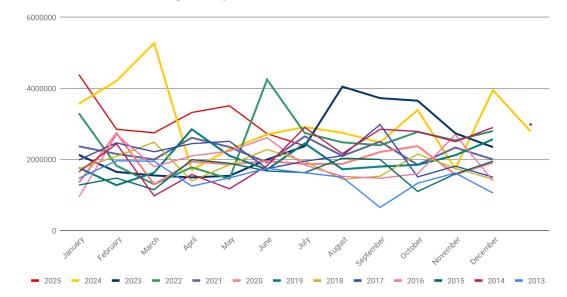
Number of Single Family Sales in Old Greenwich										
	<u>2025</u>	<u>2024</u>	<u>2023</u>	<u>2022</u>	<u>2021</u>	<u>2020</u>	<u>2019</u>	<u>2018</u>		
January	2	2	4	6	5	5	10	4		
February	1	2	4	5	8	4	3	4		
March	3	4	9	4	7	7	6	6		
April	8	6	4	8	16	10	5	6		
May	11	8	7	7	15	6	7	5		
June	10	9	10	8	19	12	10	15		
July	8	8	9	6	24	18	10	14		
August		10	7	20	23	17	11	8		
September		4	7	11	10	16	11	3		
October		4	2	5	7	17	9	5		
November		6	2	4	11	11	8	8		
December		5	6	3	10	14	8	9		
Total	43	68	71	87	155	137	98	87		

Statistical information provided by the Greenwich Multiple Listing Service, Inc., based on the specified criteria. Copyright © 2025 Greenwich Multiple Listing Service, Inc. All rights reserved.

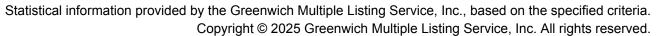




## Single Family Median Close Price - Old Greenwich



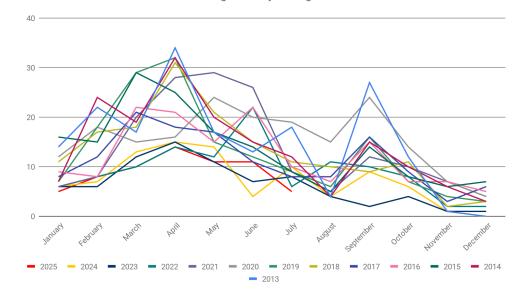
Median Sale Price of Single Family Sales in Old Greenwich								
	<u>2025</u>	<u>2024</u>	<u>2023</u>	<u>2022</u>	<u>2021</u>	<u>2020</u>	<u>2019</u>	<u>2018</u>
January	\$4,390,500	\$3,566,000	\$2,130,125	\$3,300,000	\$2,370,000	\$1,350,000	\$1,765,000	\$1,741,500
February	\$2,850,000	\$4,210,000	\$1,650,000	\$1,825,000	\$2,156,250	\$2,737,509	\$1,277,000	\$2,087,500
March	\$2,750,000	\$5,275,000	\$1,550,000	\$1,302,500	\$2,000,000	\$1,300,000	\$1,630,000	\$2,485,000
April	\$3,322,500	\$1,700,000	\$1,495,000	\$1,778,810	\$2,612,500	\$1,940,000	\$2,850,000	\$1,395,000
May	\$3,510,000	\$2,287,500	\$1,540,000	\$1,455,000	\$2,350,000	\$1,862,500	\$2,105,000	\$1,850,000
June	\$2,725,000	\$2,705,000	\$1,997,500	\$4,250,000	\$1,915,030	\$1,951,563	\$1,717,500	\$2,280,000
July	\$2,382,500	\$2,912,500	\$2,375,000	\$2,745,000	\$2,650,000	\$1,875,000	\$2,452,500	\$1,948,750
August		\$2,750,000	\$4,050,000	\$2,481,250	\$2,100,000	\$1,875,000	\$1,725,000	\$1,441,500
September		\$2,482,500	\$3,726,000	\$2,400,000	\$2,502,500	\$2,209,375	\$1,800,000	\$1,529,500
October		\$3,392,900	\$3,653,750	\$2,775,000	\$1,850,000	\$2,375,000	\$1,850,000	\$2,150,000
November		\$1,737,500	\$2,736,500	\$2,537,500	\$2,335,000	\$1,575,000	\$2,120,000	\$1,748,750
December		\$3,950,000	\$2,347,000	\$2,800,000	\$2,000,000	\$1,910,000	\$2,567,500	\$1,445,000
YTD Median	\$2,985,000	\$2,787,500	\$2,195,000	\$2,400,000	\$2,250,000	\$1,900,000	\$2,100,000	\$1,850,000







Number of New Single Family Listings in Old Greenwich



	Number of New Single Family Listings in Old Greenwich									
	2025	<u>2024</u>	2023	2022	<u>2021</u>	<u>2020</u>	<u>2019</u>	<u>2018</u>		
January	5	6	6	6	6	12	7	11		
February	8	7	6	8	8	18	18	17		
March	10	13	12	10	20	15	29	18		
April	14	15	15	14	28	16	32	31		
Мау	11	14	11	12	29	24	15	21		
June	11	4	7	22	26	20	12	15		
July	5	10	8	6	9	19	9	11		
August		4	4	11	5	15	6	10		
September		9	2	10	12	24	16	9		
October		6	4	8	10	14	7	11		
November		1	1	2	7	7	4	2		
December		0	1	2	4	4	3	3		
Total	64	89	77	111	164	188	158	159		

